

War and Peace

The impact of veterans' health care on Private Health Insurance

Andrew Gale

October 2017





Major conflicts involving Australian Defence Forces

World War I1914-18World War II1939-45Malaya1948-60Korea1950-53

Vietnam 1965-73

Gulf War 1990-91

Afghanistan 2001-14

Iraq 2003-09

East Timor 2006-13

ISIL 2014-

416,809 enlisted 1,118,000 enlisted





Anzac Cove, Gallipoli peninsula, Turkey site of ANZAC landing April 1915











Beersheba, Israel site of Australian light horse charge October 1917





John Chance my grandfather



Enlisted 9/8/1915
Departed Port Melbourne 10/11/1915
on HMAT Asconius, 52nd Battalion
6 months in Egypt, 3 months in France

Prisoner of War for 2 years in NW Germany

3 months in England en route to Melbourne arrived home 25/4/1919







Veterans' health cover

Relevant legislation:

- Veterans Entitlement Act 1986
- Safety, Rehabilitation & Compensation Act 1988
- Military Rehabilitation and Compensation Act 2004

Federal Department of Veterans' Affairs (formerly Repatriation Department):

Delivery of government programs for war veterans & Australian Defence Force: mainly pensions and health 7



History of Veterans' health cover

1920	Repatriation Act – cover for war injuries
1973	Free medical treatment for WWI veterans who experienced hostilities
1974	Free medical treatment for prisoners of war and cancer
1998	Free medical treatment for female WWII veterans who experienced hostilities
1999	Free medical treatment for WWII veterans who experienced hostilities
2002	Free medical treatment for post WWII veterans (mainly Vietnam) who experienced hostilities now aged 70+



Veterans' health cards

Gold card



<u>Eligibility</u> – WWI & WWII veterans who experienced hostilities, post WWII experienced hostilities now aged 70+, Japan Occupation Force, disability pension veterans, means tested service pensioners, war widow(er)s & dependant children

<u>Benefits</u> –hospital, medical, dental, optical, physio, chiro, osteo, rehab aids, podiatry, psychology care, pharmacy equivalent to top PHI



White card

<u>Eligibility</u> – veterans and ex-Defence force members <u>Benefits</u> – treatment for service-related disabilities or illnesses and cancer, tuberculosis, mental health conditions



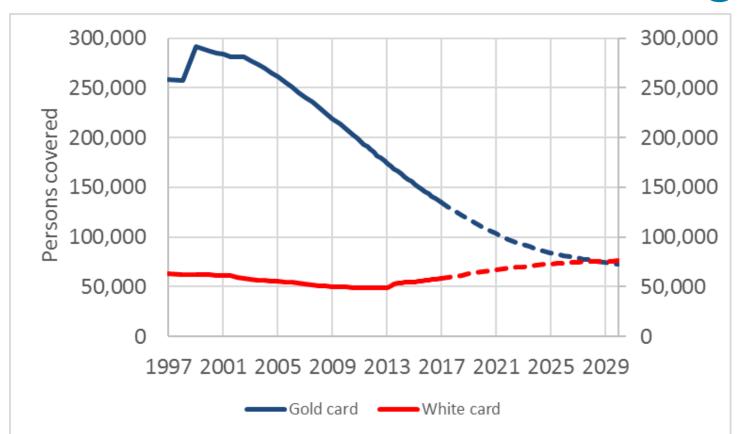
Orange card

<u>Eligibility</u> – Commonwealth & Allied veterans from WWII with Australian residency 10+ years

Benefits – pharmaceutical benefits (as per PBS concession)

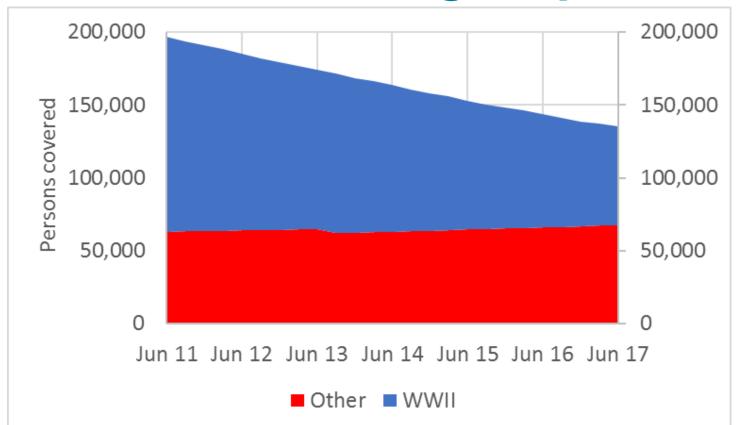


Gold and White card coverage



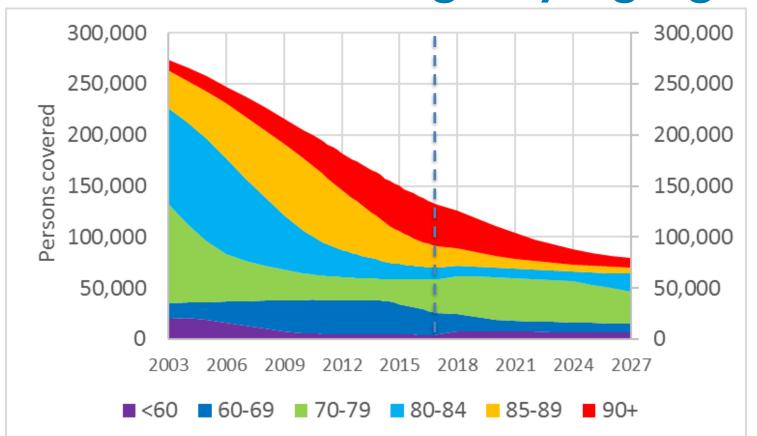


Gold card coverage by conflict

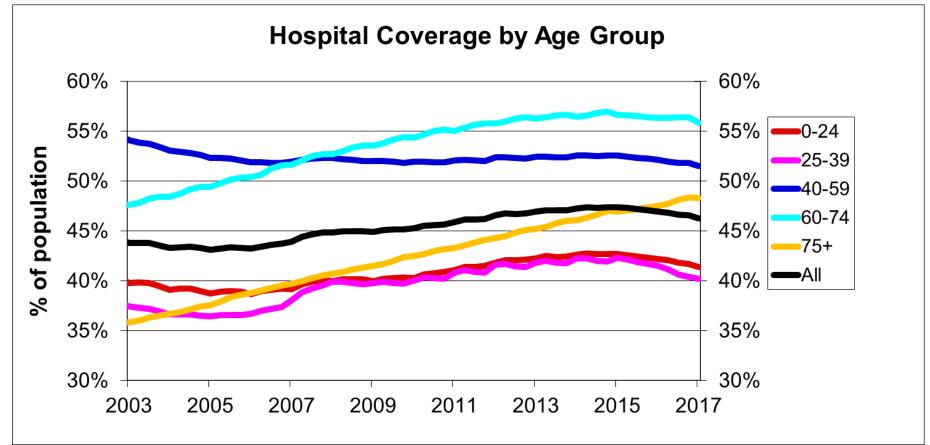




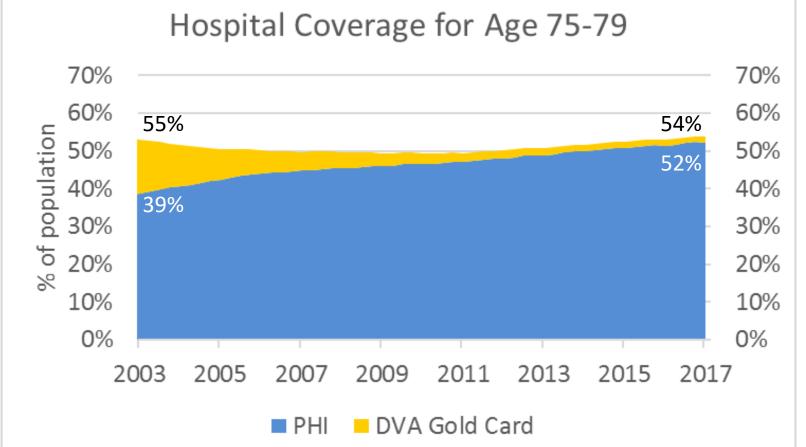
Gold card coverage by age group



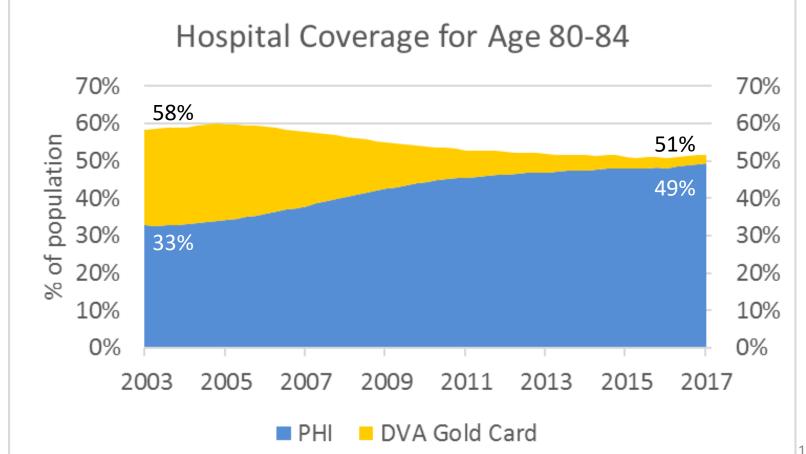




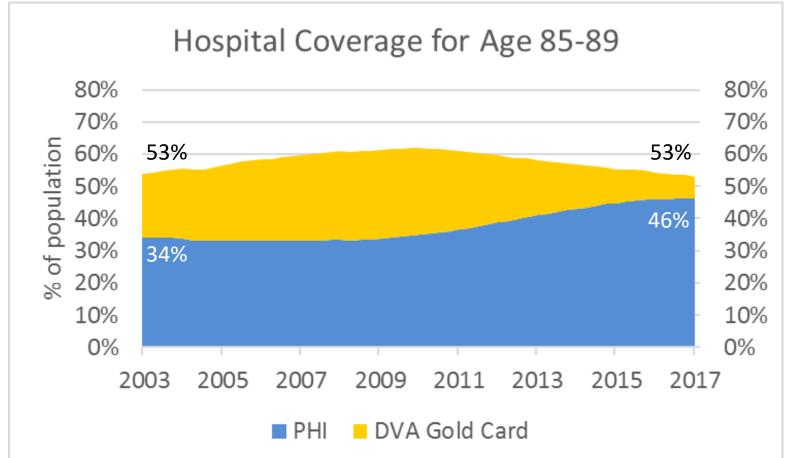




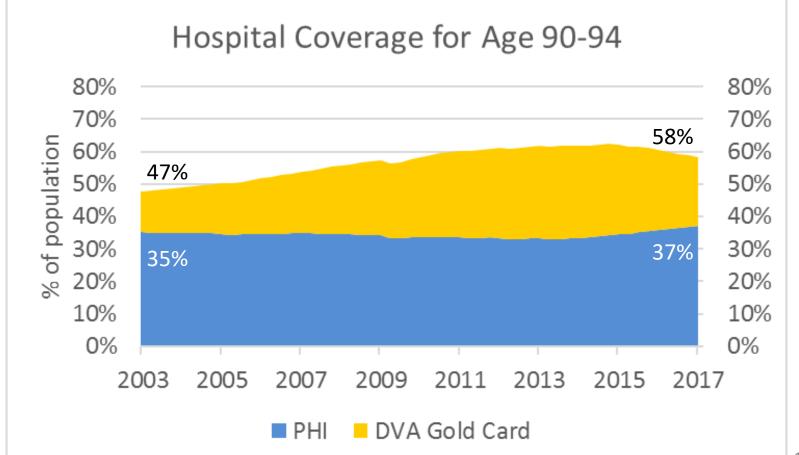




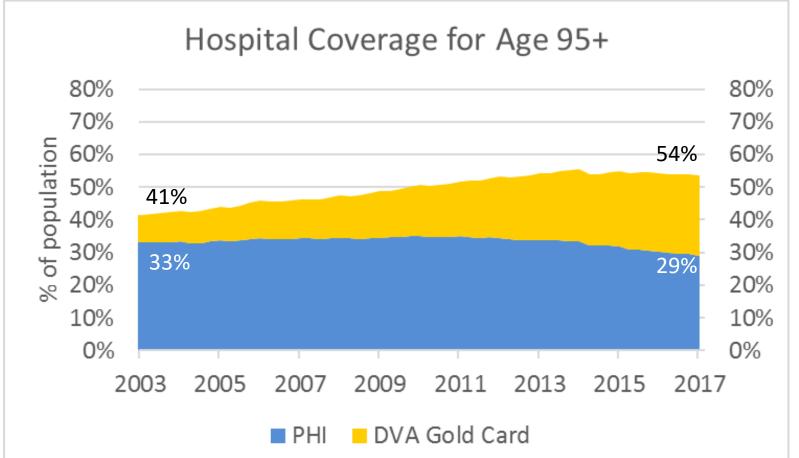






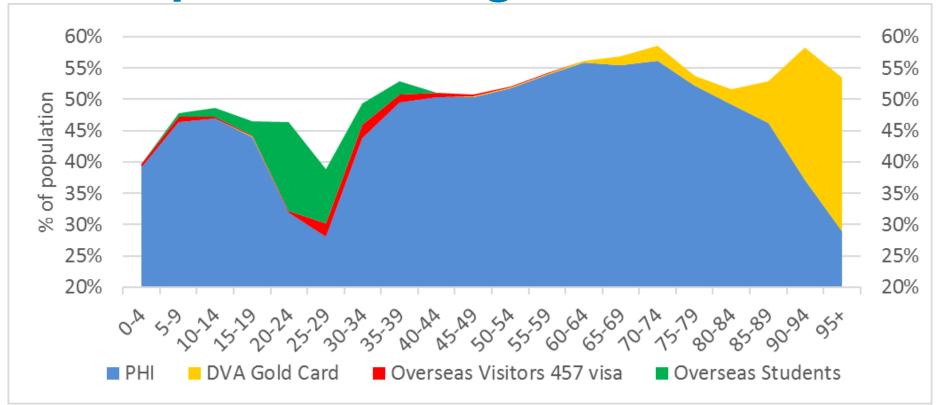






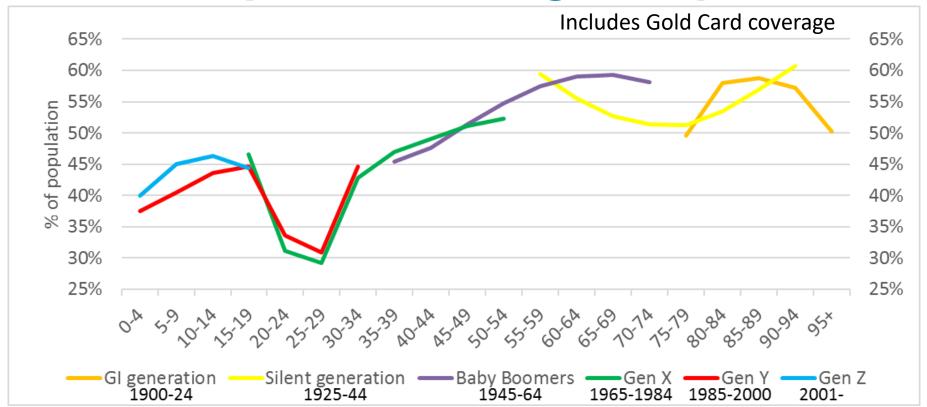


Hospital coverage – June 2017

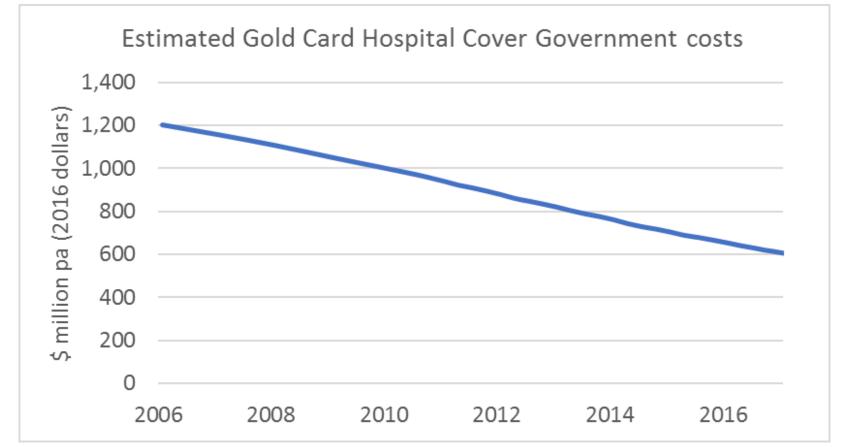


Actuaries Institute

PHI Hospital coverage – by cohort



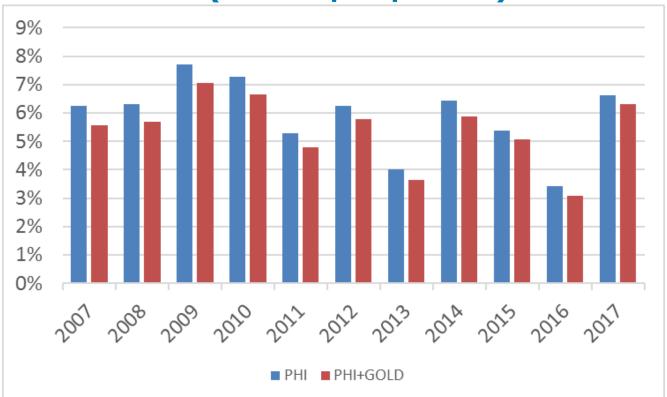






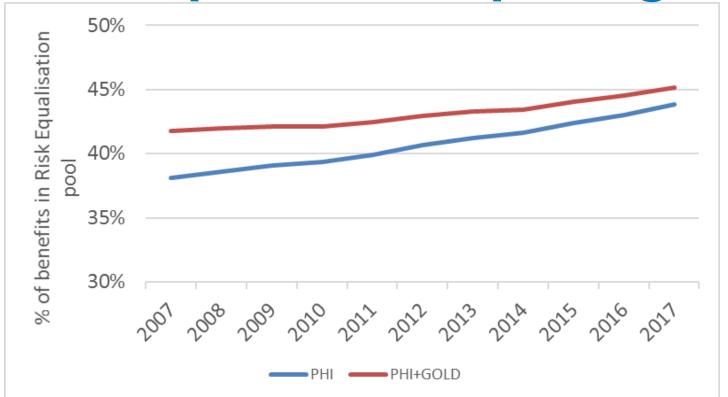
Drawing rate growth

(claims per person)





Risk Equalisation pool growth



40% of the growth in the % of benefits in the Risk Equalisation pool due to Gold Cards Baby boomers increasing coverage as they age also a significant factor



Gold card impact on PHI

Coverage by age group— recent growth in older age groups mainly due to Gold Card effect. Generational change impact of many people in these age groups in the past having an entitlement to PHI-equivalent cover under a veterans Gold Card

Trend analysis – must adjust for one-off Gold Card impact

Hospital drawing rate – Gold Card effect has added 0.5%-0.8% pa since 2007

RE pool size – Gold card effect explains 40% of growth, ageing also a factor

Gold card data available at www.dva.gov.au/about-dva/statistics-about-veteran-population Send email to AndrewGaleConsulting@iinet.net.au if you want my paper & Gold Card data 24

